3, 4, 7 & 12 HF & UHF Series

High Flow Multi-Cartridge Housings





- High Flow Multi-Cartridge Housings are designed for industrial and commercial high flow filtration requirements. Reduced filter costs and maintenance requirements provide an exceptional value.
- ASME "U" code design housings for commercial and industrial filtration needs
- · Heavy-duty 304L or 316L stainless steel construction for maximum durability and corrosion resistance
- Available in 3, 4, 7 and 12-round configurations
- Offered in 40" and 60" length designs
- · Swing Bolt closure for quick and easy cartridge change-outs
- Holds multiple High Flow Series elements for fast and simple push / pull installation
- · Inside-out flow retains contaminant during change out
- · Heavy-duty stainless steel mounting leg assembly
- · Available in horizontal and vertical designs
- · Gauge ports standard

Applications

Water Desalination Pre RO Systems Food & Beverage

Chemicals Coolants Electronics Power

Oil and Gas Pulp and Paper Sea Water: 134W or 135 coating required.

Specifications & Operating Parameters

Maximum Operating Pressure

150 psig (10.3 bar) @ 300°F (149°C)

Connections

Inlet/Outlet: 3" through 12" Flanges

See ordering guide for Max flange size

Optional: NPT, TC, BSP, DIN consult with factory

Finish

Glass Bead on exterior surfaces

Optional: Poly-coat, Electro-polish, Passivate,

134W (NSF 61) or 135 coating

Gaskets

Standard: Buna N (Standard)

Optional: EPR, Silicone or Viton

Materials of Construction

Head and Shell: 304L or 316L Stainless Steel Connections: 304L or 316L Stainless Steel

Vent and Drain Plugs: 304L or 316L Stainless Steel

Swing Bolt Hardware: Zinc Plated Steel

Cartridge Type

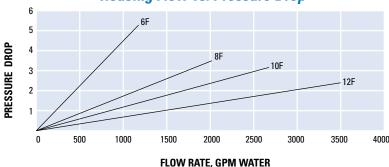
HFC - High Flow cartridge, 6" Dia nom x 40" or 60" lengths Heavy-duty exterior hard cage. See HFC data sheet for cartridge selection.

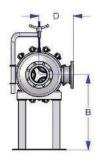
Custom Options

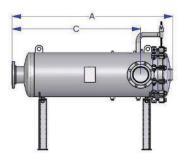
- Pressure gauges installed
- Outlet porting options
- Vertical orientations

See ordering guide for complete selection of options

Housing Flow vs. Pressure Drop







Dimensions: Inches (Dimensions below are for general layout only, consult with factory for approval drawings)

MODEL	CTG. LENGTH	STYLE	MAX FLANGE	FLOW CAPACITY*	A	В	C	D
3HF4H-6F	40"	Н	6F	800	68 1/2"	30 3/4"	54 7/8"	14"
4HF4H-6F	40"	Н	6F	1100	67 11/16"	31 3/4"	54"	15"
7HF4H-8F	40"	Н	8F	1800	80 5/16"	33 3/4"	60 13/16"	19 1/8"
12HF4H-12F	40"	Н	12F	3000	87"	36 3/8"	63 3/4"	21 1/2"
3UHF4H-8F	40"	Н	8F	900	70 7/16"	30 3/4"	55 1/8"	14 3/4"
4UHF4H-8F	40"	Н	8F	1200	70 3/4"	31 3/4"	55 1/2"	16 1/8"
7UHF4H-12F	40"	Н	12F	1800	80 9/16"	33 3/4"	62 5/8"	17 5/8"
12UHF4H-12F	40"	Н	12F	3000	87"	36 3/8"	63 3/4"	21 1/2"
3HF6H-6F	60"	Н	6F	900	86 11/16"	30 3/4"	73 1/16"	14"
4HF6H-6F	60"	Н	6F	1200	87 11/16"	31 3/4"	74"	15"
7HF6H-8F	60"	Н	8F	2500	97 1/4"	33 3/4"	77 3/4"	19 1/8"
12HF6H-12F	60"	Н	12F	3600	107"	36 3/8"	83 3/4"	21 1/2"
3UHF6H-8F	60"	Н	8F	1000	90 7/16"	30 3/4"	75 1/8"	14 3/4"
4UHF6H-8F	60"	Н	8F	1400	90 11/16"	31 3/4"	75 1/2"	16 1/8"
7UHF6H-12F	60"	Н	12F	2500	102 9/16"	33 3/4"	84 5/8"	17 5/8"
12UHF6H-12F	60"	Н	12F	3600	107"	36 3/8"	83 3/4"	21 1/2"

^{*} Flow capacity is for guidelines only, actual flow rates are based on fluid, viscosity, micron ratings, connections size and other factors. Please consult the factory for specific product selection.

Ordering Guide (Example: 3HF4H6-6FB-135)

3HF	4	Н	6 .	- 6F	В	- 135
MODEL	LENGTH	STYLE	MATERIAL	CONNECTIONS	GASKET	OPTIONS
3HF	4 = 40"	H = Horizontal	4 = 304L SS	3HF & 4HF	B = Buna N (Standard)	GPA = Gauge ports w/gauges
4HF	6 = 60"	V = Vertical	6 = 316L SS	Max 6F	E = EPR	134W = Coating (NSF 61)
7HF				3UHF & 4UHF	V = Viton	135 = Coating
12HF				Max 8F	S = Silicone	EP = Electropolished
				7HF	T/S = Teflon Encapsulated	P = Passivate
UHF				Max 8F	Silicone	NS = No stamp UHF only
ASME CODE				7UHF		
				Max 12F		
				12HF & 12UHF		
				Max 12F		

Customization

Housings may be customized to meet your precise requirements. Contact Shelco's technical support staff or your distributor for more information.



High Flow Cartridges

Ask us about our compatible High Flow Cartridges.



Shelco Filters

100 Bradley Street Middletown, CT 06457 USA

Tel: 800-543-5843 / Fax: 860-854-6120 / E-mail: info@shelco.com

MicroSentry™, MicroVantage™, Shelco Filters® and the Shelco logo are registered trademarks of the Tinny Corporation. Shelco Filters is a division of the Tinny Corporation.